



# DOORLITE COLLECTION


www.trimlite.com

# YOUR HOME

Homes come in every shape, size and design. So, whether your home is old or new, big or small, Contemporary or Colonial, finding a glass style that compliments what you have is important.

Our designers understand this. They have created designs that are simple to intricate, clear to obscure. This is where solid metals, textured and beveled glass come together to create true works of art. Everyone is different and so are our designs.

Let Trimlite help you create a front entrance that will be the focal point of your home and a true reflection of your taste and style. So now, it's your time to choose.



# TABLE OF CONTENTS

Privacy Guide	•	4-5	Lexington	Patina	34-35
Specifications	5	6-7	Royston	Patina	36
Design Guide		8-11	Auburn	Patina	37
N <sup>EW</sup> Eastmont	Patina	12-13	Perimeter	Sandblast	38-39
N <sup>EW</sup> Manhattan	Patina	14	Pinehurst	Forged Iron	40
Granville	Patina	15	Verona	Forged Iron	41
Sullivan	Sandblast	16	Riverton	V-Groove	42
Waterton	Patina	17	Star	Brass and Zinc	43
Modena	Patina and Zinc	18-19	<b>Retro Series</b>		44-45
Hollister	Patina	20-21	<b>Solution Series</b>		46-49
Canterbury	Patina	22-23	Internal Blinds	Raise, Lower and Tilt	50-51
Adelaide	Patina	24-25	Venting		52-55
Artisan	Patina	26-27	Clear One Lites	5	56
Harlow	Patina	30-31	Internal Grids		57
Niagara	Brass, Patina and Zinc	32	Mix and Match		58
Everton	Patina and Zinc	33			

# **PRIVACY GUIDE**

Trimlite offers an extensive line of designs to choose from and the degree of openness or obscurity varies considerably. To help your decision making process we have photographed each design under controlled circumstances so that you can see the difference. With each picture, we have included a number which represents the 'Privacy Level' for that particular design. This number will be referenced on the individual product page as well. Note: this 'guide' is subjective. It should only be used when comparing Trimlite designs.

B: BRASS FI: FORGED IRON P : PATINA Z: ZINC



Clear glass



Canterbury P22 | P 8





Adelaide P24 | P 8







Artisan P26 | P



Everton P38 | P.Z



Auburn P37 | P





Manhattan P14 | P



COMPLETELY CLEAR Objects can be clearly seen through the glass from the opposite side.

DIFFUSED/DISTORTED Objects are distorted, but can still be detected from the opposite side.

COMPLETELY OPAQUE Only light will travel through from the opposite side.



Modena P18 | P.Z







Niagara P32 | B.P.Z. 7









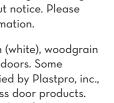




Please Note: Due to ongoing product development Trimlite reserves the right to make changes in design, materials and specifications without notice. Please contact your dealer for more information.

Doorlites featured in either smooth (white), woodgrain (stained), or fir (stained) fiberglass doors. Some exceptions apply. Door slabs supplied by Plastpro, inc., a leading manufacturer of fiberglass door products. Contact your dealer for a complete list of Plastpro products available in your area.





# SPECIFICATIONS

# CONSTRUCTION

- Handcrafted, our decorative glass panels stay true to their stained glass roots.
- Our selection of premium art glass and bevels, which makes our designs come to life, are hand cut and fitted. Careful consideration is given to choosing textures, complementing elements are crucial to a design's given appeal.
- Using solid metals, where all of the joints are soldered by hand, ensures the panels will be strong enough to withstand daily use.
- Once assembled, the panel undergoes a thorough cleaning and inspection process. This attention to detail is our assurance of quality to you.

## **GLASS VARIATION**

Decorative pattern glass is handmade. Through this process, slight imperfections or discolourations are inherent characteristics of all handcrafted glass. Bubbles or seeds, slight surface flaws and subtle variations in textures vary depending on the pattern. Some glass patterns, like Swirl and Drawn, are more likely to have these inclusions. They are not considered defects.



Swirl Glass Detail



Drawn Glass Detail

#### CAMING OPTIONS

Hand soldered metals in 3 finishes. See individual product pages for availability.



**Brass Caming** Subtle gloss finish that defines luxury and style.



**Patina Caming** Black satin finish offers a rustic or antique look to your home.



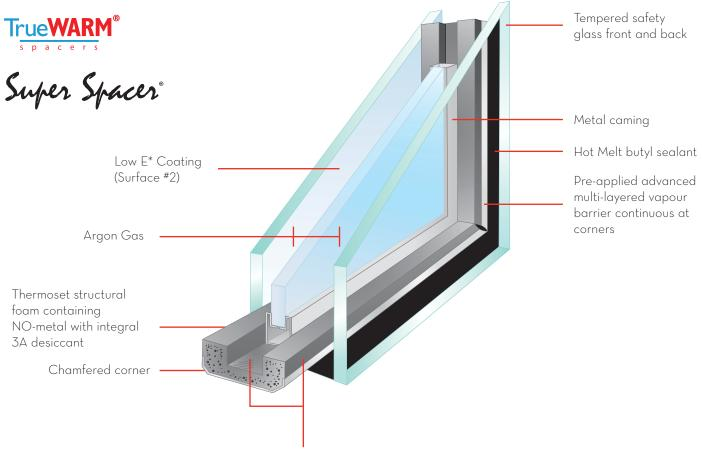
Zinc Caming Brushed chrome appearance brings a contemporary look to your entrance.

# **INSULATING SYSTEM**

All Trimlite Decorative Doorlites are made with Super Spacer<sup>®</sup> Cushion Edge<sup>™</sup>, a flexible, U-shaped, silicone foam tape product used to wrap around and cushion our center decorative panel. Featuring a vapor barrier backing, the product used in combination with Hot Melt butyl, provides a superior Warm-Edge seal.

#### **PERFORMANCE FEATURES**

- Warm-Edge Benefits: Superior silicone foam insulation, low thermal conductivity
- Silicone Foam Features: Excellent UV resistance and extreme temperature performance
- Dual-Seal Performance: Chamfered corners for increased sealant depth
- Tempered Safety Glass for your piece of mind
- Low E\* with Argon Gas for your comfort



Pressure sensitive acrylic adhesive

All Trimlite Doorlites are certified by the National Accreditation and Management Institute, Inc. (NAMI).

All Trimlite products are energy tested. Consult your dealer for specific energy ratings.

Warranties: Our products are covered by separate limited warranties. Please contact your dealer for more information.

SuperSpacer®, TrueWarm<sup>®</sup> and Cushion Edge<sup>™</sup> are all registered trademarks of QUANNEX BUILDING PRODUCTS.

\*Our doorlites are available with Low E and Argon. However, some exceptions may apply. Contact your dealer for more details.

#### DESIGN IDEAS | MODERN FARMHOUSE



A balanced blend of modern and rustic, the Modern Farmhouse style continues to be a rising trend. We paired some of our favorite door and glass options that intelligently mix modern and traditional.



DRS29 with 2248 Eastmont



DRF3F with 2215 Adelaide

> DRS00 with 2264 Sable

# DESIGN IDEAS | CONTEMPORARY

# CONTEMPORARY

Contemporary homes reflect the architecture and design of today. They represent smart design and curb appeal. We selected several doors that we believe represent the ethos of now and can be loved forever.



DRS00 with 2203 6-Lite Solution Series Sandblast



DRS00 with 0806 5-Lite Sandblast



DRS00 with 2264 Granville



DRG40 with 2264 Perimeter

#### DESIGN IDEAS | CRAFTSMAN



Craftsman homes emphasize hand-worked touches and beautiful detailing. Popularized at the turn of the 20th Century, it remains a popular design aesthetic. We have recommended several door and glass options that give you the beautiful detailing a craftsman home requires.



DRG29 with 2248 Royston



DRS00 with 2264 Manhattan



DRG40 with 2208 Waterton



DRS3F with 2215 Harlow

Artisan 10 TRIMLITE | DOORLITES

DRS2B

with 2236

#### DESIGN IDEAS | TRADITIONAL



Traditional homes are comforting and classic. Their interiors are calm, orderly and familiar. Everything matches and is consistent. We suggest these doors for completing the look in a traditional home style and décor.



DRS20 with 1842OV Star



DRG29 with 2248 Riverton



DRS40 with 2236 Niagara



DRG29 with 2248 Everton



DRS00 with 2264 Canterbury DOORLITES | TRIMLITE 11



NOTE: Transom and custom sidelites are available. Contact your local dealer for more information. \*Available with Solution Series frame.

Glass size: 0764 / 2264 / 0764 Door: Fiberglass DRS2980 Sidelite: Fiberglass SLS3080 (8 Ft. Entry)

#### Eastmont





0764 / 2264 / 0764 with Transom

\*\* Shown in the Plastpro Shaker 3 panel fiberglass door. Available in 2/8, 2/10 & 3/0 x 6/8.




0848 / 2248 / 0848





• Privacy Guide. See pages 4 and 5.

#### Manhattan





0848 / 2248 / 0848




0836 / 2236 / 0836 with Transom



Privacy Guide. See pages 4 and 5.







2210C

0764 / 2264 / 0764

2215\*

\* Shown in the Plastpro Shaker 3 panel fiberglass door. Available in 2/8, 2/10 & 3/0 x 6/8.


## Granville



0848 / 2248 / 0848



0836 / 2236 / 0836



0764 / 2264 / 0764 with Transom

0764 / 2215\* / 0764

\* Shown in the Plastpro Shaker 3 panel fiberglass door. Available in 2/8, 2/10 & 3/0 x 6/8.









• Privacy Guide. See pages 4 and 5.

# Sullivan





0848 / 2248 / 0848

Glass Size: 2264 Door: Fiberglass DRG40





0764 / 2064 / 0764

#### Waterton



0848 / 2248 / 0848



0836 / 2236 / 0836



Waterton	0836*	2236*	0848	2248	0764*	2264	2208*
Patina				•			

NOTE: Transom and custom sidelites are available. Contact your local dealer for more information. \*Available with Solution Series frame.

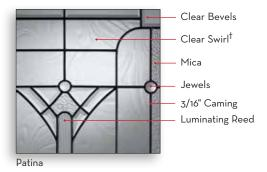


0764 / 2208 / 0764



• Privacy Guide. See pages 4 and 5.

<sup>†</sup> Swirl glass often contains small bubbles/surface imperfections. They are not considered defects. See page 6 for more information.



#### Modena



NOTE: Transom and custom sidelites are available. Contact your local dealer for more information. \*Available with Solution Series frame.

Glass size: O764 / 2264 Zinc Door: Fiberglass DRSOO Sidelite: Fiberglass SLSOO

#### Modena





0764 / 2215 Patina (x3)



2264 / 0764 Patina

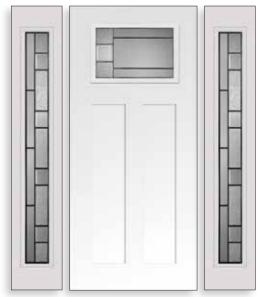


0848 / 2248 / 0848 with Transom Zinc


\*\* Shown in the Plastro Shaker 3 panel fiberglass door. Available in 2/8, 2/10 & 3/0 x 6/8.



Mainlites and Sidelites are reversible. Simply rotate the insert to create the look that works for you.



0764 / 2215\*\* / 0764 Patina



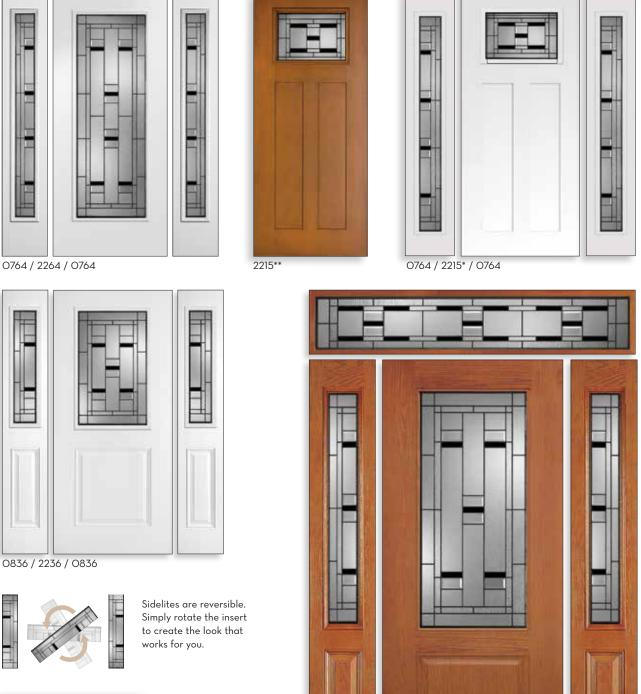


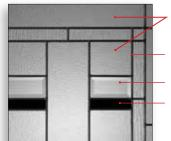
Privacy Guide. See pages 4 and 5.

## Hollister



## Hollister





Patina

PRIVACY

Kasumi 3/16" Caming Clear Bevels Black Rain

• Privacy Guide. See pages 4 and 5.

O848 / 2248 / O848 with Transom

\* Shown in the Plastpro Shaker 3 panel fiberglass door. Available in 2/8, 2/10 & 3/0 x 6/8.

\*\* Shown in Plastpro Fir Shaker 3 panel fiberglass door. Available in 2/8, 2/10 & 3/0 x 6/8.

# Canterbury

Canterbury	0836*	2236*	0848	2248	0764*	2264	1842OV	2210C
Patina								

Glass size: 0764 / 2264 / 0764 with Transom Door: Fiberglass DRG40 Sidelite: Fiberglass SLG00

NOTE: Transom and custom sidelites are available. Contact your local dealer for more information. \*Available with Solution Series frame.








0836 / 2236 / 0836

2210C

0646 / 2246 / 0646







0764 / \*18420V / 0764

\*Shown in Plastpro DRS2O fiberglass door. Only available in 3/O x 6/8.

## Adelaide



#### Adelaide



0836 / 2236 / 0836



2515\* / 0764



0848 / 2248 / 0848



2210C



PRIVACY

Privacy Guide. See pages 4 and 5.



0764 / 2264 / 0764 with Transom

\* Shown in the Plastpro Craftsman 6 panel fiberglass door. Only available in 2/10 & 3/0 x 6/8. Not available in steel. Optional matching Dentil Shelf available.

\*\* Shown in Plastpro Fir Shaker 3 panel fiberglass door. Available in 2/8, 2/10 & 3/0 x 6/8.

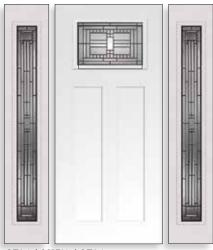
# Artisan



\*Available with Solution Series frame.







0764 / 2215\*\* / 0764



2515\* / 0764



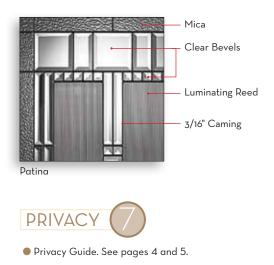
O848 / 2248 / O848 with Transom

 $^{\ast}$  Shown in the Plastpro Craftsman 6 panel fiberglass door. Only available in  $2/10 \& 3/0 \times 6/8$ . Not available in steel. Optional matching Dentil Shelf available.

 $^{\ast\ast}$  Shown in the Plastpro $\,$  Shaker 3 panel fiberglass door. Available in 2/8, 2/10 & 3/0 x 6/8.



0880 / 2280 / 0880 (8ft entry)







▲ Glass: Sandblast 22O3 (x6) Door: DRSOO Sidelites: Direct Set Sandblast







2215\*\*



0764 / 2515\* / 0764




0764 / 2264 / 0764 with Transom

\* Shown in the Plastpro Craftsman 6 panel fiberglass door. Only available in 2/10 & 3/0 x 6/8. Not available in steel. Optional matching Dentil Shelf available.

\*\* Shown in the Plastpro Shaker 3 panel fiberglass door. Available in 2/8, 2/10 & 3/0 x 6/8.



2248 / 2248



Privacy Guide. See pages 4 and 5.

# Harlow



Sidelite: Fiberglass SLSOO

\*Available with Solution Series frame.

Niagara







O718 Zinc

0764 / \*18420V / 0764 w/Transom Zinc

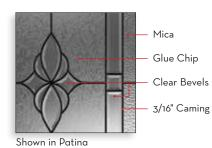




221OSB Patina

0836 / 2236 Brass

\*Shown in Plastpro DRS2O fiberglass door. Only available in 3/O x 6/8.




	0718	0836*	2236*	0848	2248	0764*	1842OV	2210SB
Brass								
Patina						•		
Zinc								

NOTE: Transom and custom sidelites are available. Contact your local dealer for more information. \*Available with Solution Series frame.

PRIVACY

Privacy Guide. See pages 4 and 5.

#### **Everton**



0764 / 0842RD\*\* / 0764 Patina

\*DRS2O only available in 3/O x 6/8. \*\*Shown in a steel door. Not available in fiberglass.

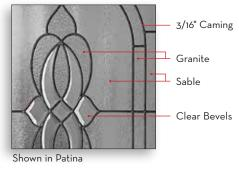


• Privacy Guide. See pages 4 and 5.

O836 / 2236 / O836 Patina

Everton	0836*	2236*	0848	2248	0764*	2264	842RD	1842OV
Patina								
Zinc								

NOTE: Transom and custom sidelites are available. Contact your local dealer for more information. \*Available with Solution Series frame.



0764 / 2264 / 0764 w/Transom Zinc

# Lexington



#### Lexington





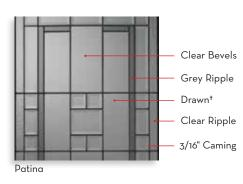




2215\*\*



0836 / 2236 / 0836





Privacy Guide. See pages 4 and 5.



0764 / 2515\* / 0764 with Transom

- \* Shown in the Plastpro Craftsman 6 panel fiberglass door. Only available in 2/10 & 3/0 x 6/8. Not available in steel. Optional matching Dentil Shelf available.
- \*\* Shown in Plastpro Fir Shaker 3 panel fiberglass door. Available in 2/8, 2/10 & 3/0 x 6/8.
- <sup>+</sup> Drawn glass often contains surface imperfections. They are not considered defects. See page 6 for more information.

#### Royston



PRIVACY

• Privacy Guide. See pages 4 and 5.

Royston	0836*	2236*	0848	2248	0764*	2264	2208*	2215*	2515
Patina									
NOTE Transment and surface sidelites are susible Contest using level dealer for more information									

NOTE: Transom and custom sidelites are available. Contact your local dealer for more information. \*Available with Solution Series frame.

\* Shown in the Plastpro Craftsman 6 panel fiberglass door. Only available in 2/10 & 3/0 x 6/8. Not available in steel. Optional matching Dentil Shelf available.

\*\* Shown in the Plastpro Shaker 3 panel fiberglass door. Available in 2/8, 2/10 & 3/0 x 6/8.



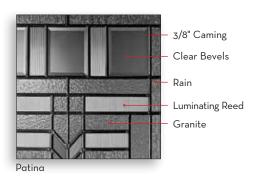
0764 / 2515\*

2208



Ţ

0848 / 2248 / 0848



#### Auburn



\*\* Shown in the Plastpro Shaker 3 panel fiberglass door. Available in 2/8, 2/10 & 3/0 x 6/8.

#### Perimeter



Glass Size: 2264 Door: Fiberglass DRSOO (shown with custom transom and sidelite)

NOTE: Transom and custom sidelites are available. Contact your local dealer for more information. \*Available with Solution Series frame.

38 TRIMLITE | DOORLITES









0848 / 2248 / 0848

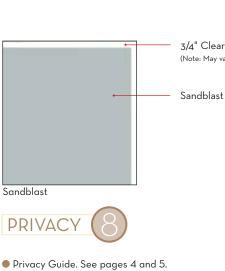


0836 / 2236



0764 / 2515\*







0880 / 2280 / 0880 (8ft entry)

3/4" Clear Glass Edge (Note: May vary depending on frame choice.)

 $^{*}$  Shown in the Plastpro Craftsman 6 Panel fiberglass. Only available in 2/10 & 3/0 x 6/8. Not available in steel. Optional matching Dentil Shelf available.

### Pinehurst





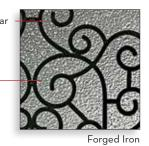
0764 / 2264 / 0764 with Transom



0848 / 2248 / 0848

3/8" Square Bar

Castlite




Pinehurst	0848	2248	0764	2064	2264							
Forged Iron				-	-							
NOTE: Transom and custom sidelites are available. Contact your local dealer for more information.												

PRIVACY

• Privacy Guide. See pages 4 and 5.

**40 TRIMLITE | DOORLITES** 

#### Verona



Forged Iron NOTE: Transom and custom sidelites are available. Contact your

Forged Iron

#### Riverton

Glass size: O764 / 2515\* / O764 Door: Fiberglass DRG6C w/ Dentil shelf Sidelite: Fiberglass SLG6O





1	Riverton	0836*	2236*	0848	2248	0764*	2064	2264	2215*	2515
	V-Groove									
	NOTE: Transom and cu Series frame.	stom side	elites are r	not availat	ole for this	s design. *	Available	e with Sol	ution	

\* Shown in the Plastpro Craftsman 6 panel fiberglass door. Only available in 2/10 & 3/0 x 6/8. Not available in steel. Optional matching Dentil Shelf available.

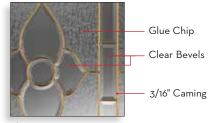
 $\ast\ast$  Shown in the Plastpro Shaker 3 panel fiberglass door. Available in 2/8, 2/10 & 3/0 x 6/8.

# Star



0836 / 2236 / 0836 with Transom Brass

\*Shown in Plastpro DRS2O fiberglass door. Only available in 3/O x 6/8.





Privacy Guide. See pages 4 and 5.

Star	0836*	2236*	0848	2248	0764*	1842OV
Brass						
Zinc						

NOTE: Transom and custom sidelites are available. Contact your local dealer for more information. \*Available with Solution Series frame.

Shown in Brass

#### **Retro Series**

#### BALANCING PRIVACY AND DESIGN

Retro is defined as remaking the past. Our Retro Series is an extension of our 1-Lite French Doors that have been remade specifically for our Exterior Doors. We selected our glass designs that balance privacy and design, as we believe your doorlite should always be elegant and safe.

٢

Our glass designs pair perfectly with our standard frame options. And, like decorative designs, these come standard with Low-E and Argon for additional energy efficiency. Although these products may seem new, they are remade for you.

Glass: 2264 Chords Door: Fiberglass DRSOO

## **Retro Series - Size & Glass Options**

#### **GLASS SIZES**





2236





2064/2264


# **GLASS OPTIONS**



Clear 🧲



Chords 3



Sable 8





Mistlite 🔞

Sandblast 9

2248



\*2515

Narrow Reed 8

Screen Dot 7



2208



2217 (x3)

\* Shown in the Plastpro Craftsman 6 panel fiberglass door. Only available in 2/10 & 3/0 x 6/8. Not available in steel.
\*\* Shown in the Plastpro Shaker 3 panel fiberglass door. Available in 2/8, 2/10 & 3/0 x 6/8.

#### **Solution Series**



#### AT THE INTERSECTION OF FORM AND FUNCTION

Thoughtful, clean lines, simple design, and peace of mind. These guiding principles inspired us to create the Solution Series. Offering a selection of glass textures in sizes that allow your door to be the star.

A perfect complement to the glass is our Solutions Frame. Our unique design eliminates any screw holes, so you don't have to worry about gaps or screw plugs. Our patented\* technology uses a compression seal and interlocking joints to adhere to your door, creating a powerful bond. The frame is built to resist warping and melting in high heat areas so it can be used with any color finish. Our textured frame comes in two colors to match any stain or paint.

Glass Size: 2208 Roof Top (x5) Door: DRSOO

## Solution Series - Door Design Options



PATENTED FRAME DESIGN



#### **PRODUCT FEATURES**

- Available in white or tan
- Shaker style low profile
- No screws, plugs, or holes
- Textured vertical grain pattern
- Patented frame system
- Connects modern, craftsman, or mid-century architectural styles
- Available in 10 sizes -- 0764, 0806, 0808, 0836, 2203, 2208, 2210, 2215, 2217 and 2236. 2215 size also available with 3-Lite and 6-Lite SDL Bars.

FRAME DETAIL Side Profile



Front Profile



#### **Solution Series - Size and Glass Options**

#### Select from one of our designs, or create your own. (Doors shown are 6/8 in height.) DOORLITE SIZES



Note: Design layouts for 8/0 doors available. Contact your dealer for more information. \*External bars.


# **GLASS OPTIONS**



Clear 1



Roof Top 🔞



Chords </u>



Sable </u>



Mistlite 8



Sandblast 🧐



Screen Dot 7



# Internal Blinds Between Glass

Glass size: 2280 / 2280 (8 ft. entry) Door: Fiberglass DRSOO

### Internal Blinds Between Glass

## MAINLITES









2036 or 2236

**SIDELITES** 


2248

2064 or 2264


0880

2080 or 2280 (8ft entry)










# Venting Doorlites







Note: "EZ" Vent only available in sizes shown.

#### Venting Doorlites "EZ" Lift

Our EZ Lift vent incorporates a spring assist, making it very easy to operate. No more bending down. Simply unlock, and adjust.

- All precision injection molded parts
- Spring assist for easy operation
- Maintenance free
- Cam lock for your piece of mind
- Removable screen
- Full half vent for maximum air flow




Locking Latch



Window Handle for Easy Operation

# Venting Doorlites

# HALF VENT



2036 or 2236 Clear





2236\* Rain

- All precision injection molded parts
- Ergonomic handle design combines functionality with a modern look
- Reinforced latch system allows for travel free operation
- Removable screen
- \*Note: Contact your dealer for a complete list of grid and glass options available in your area.



# **VENTING EXTENSIONS**

9

Now you take our standard half vent and make it into a full view insert by adding our unique Venting Extension.



- Extensions interlocks with our 2236 creating a full view doorlite
- Venting in middle of door allows for easier operation
- No more damaged screens from pets

54 TRIMLITE | DOORLITES

## Venting Doorlite - Options



We now offer our venting products with a twist...Black exterior and White interior! Our exterior components are not painted. All parts are moulded using 100% black material, ensuring durabitliy and performance. Now you can create a more dramatic look, without compromise.



Outside



Inside



2064\*/2264\*

\*Featuring "EZ" Lift





2236

#### Standard Doorlite - One Lites



2264





2215\*



2210SB






0764

2080 (8ft)



2064






2208

2236 One Lite

Want privacy in your doorlite... Consider these obscure glass options NOTE: Obscure options are special order. Please contact your dealer for more information.

0880 (8ft)





Pinhead (P516) 9



Glue Chip 🔞



Rain 9

#### **Standard Doorlite - Internal Grids**



0836 3L





2215\*\* 3L

2215\*\* 6L

# PRAIRIE





2236 9L





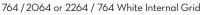






2264 9L











2248 12L 0764 5L

2064 15L

\*\*Shown in the Plastpro Shaker 3 panel fiberglass door. Available in 2/8, 2/10 & 3/0 x 6/8.



2248 12L White Internal Grid

0836 6L 2236 9L STANDARD GRIDS Indicate bar preference when ordering.



5/8" x 1/4" Flat Bar White



#### Need more performance in your doorlite... Consider Cardinal LoE<sup>2</sup>-272 Glass

Available in the clear and white internal grid options, the insulating value of Cardinal's  $Lo\bar{E}^2$ -272 patented coating is nearly double that of an ordinary insulated glass unit. In winter, LoE<sup>2</sup>-272 reflects heat back into the room. In summer, it rejects the sun's heat and damaging UV rays. The coating is virtually invisible to the eye yet blocks 84% of the sun's harmful ultraviolet rays. In fact, LoE<sup>2</sup>-272 is the clearest, highest performing glass you can buy.

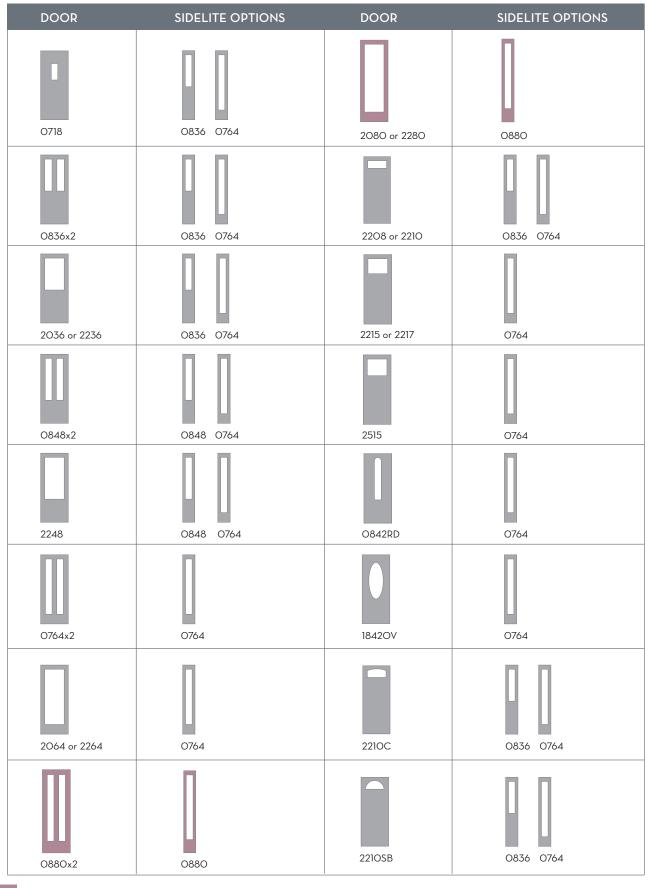
Some items are special order. For a complete list of sizes, glass and grid options available in your area, contact your dealer for more information.

# SPECIAL ORDER GRIDS

Additional grid options available in various colours, sizes and patterns, contact your dealer for more information.

#### Mix and Match

Design your entrance using the following suggestions as your guide. Contact your dealer for more information.



Indicates an 8-foot High Entrance

**RD**: Round Top **OV**: Oval **SB**: Sunburst Top **C**: Camber Top

Our complete series of "Elite" frames, whether injection moulded or extruded PVC, all have a matching woodgrain with a low profile and screw plug system.


Our Colonial "Plus" PVC frame profile is raised with a smooth (white) or woodgrain (tan) surface. It also comes with the continuous screw strip cover feature.

Our Mid-Century Modern (MCM) frame profile features a clean, contemporary look. It also comes with the continuous screw strip cover feature.


Our Solutions frame, featuring our patented<sup>\*</sup> compression seal technology, eliminates the need for screws, ensuring a seamless profile. \*US Patent Number 9,617,779

For a more detailed breakdown of our different frame options, please refer to the following:











**ELITE WHITE FRAME** - This is our Standard Maintenance Free White Frame (Does not require painting). Specifications are: Construction - Injected Moulded Low Profile Surface - Woodgrain Material - White Polypropylene or White PVC Glazing Material - White foam adhesive on both channels (frame to glass & frame to door) or rubber gasket (PVC) Plugs - Used to cover screw holes **Note: 18420V has a raised profile.** 

ELITE TAN FRAME - This is our Standard Frame for Painting or Staining. Specifications as follows: Construction - Injected Moulded Low Profile Surface - Woodgrain Material - TAN PC/ABS or Tan PVC Glazing Material - Foam tape on both channels (black two sided tape frame to glass & white one sided tape frame to door) or rubber gasket (PVC) Plugs - Used to cover screw holes Note: 18420V has a raised profile.

**COLONIAL "PLUS" PVC FRAME** - This is our Raised Profile PVC Frame. Specifications as follows: Construction - Extruded Raised Profile w/mechanical joints (glued) Surface - Smooth (White) or Woodgrain (Tan) Material - White PVC (does not require painting) or Tan PVC (for staining or painting) Glazing Material - Co-Extruded colour matched rubber gasket on both channels (frame to glass & frame to door) Strips - Continuous strips to cover screw holes **Note: Not available in round tops and ovals.** 

MCM PVC FRAME - This is our Flat Profile PVC Frame. Specifications as follows: Construction - Extruded Flat Profile w/mechanical joints (glued) Surface - Smooth (White) Material - White PVC (does not require painting) Glazing Material - Co-Extruded colour matched rubber gasket on both channels (frame to glass & frame to door) Strips - Continuous strips to cover screw holes Note: Not available in round tops and ovals.

SOLUTION SERIES FRAME - This is our Flat Profile ABS Frame. Specifications as follows: Construction - Injected Moulded Flat Low Profile Surface - Woodgrain Material - White ABS (for painting) or Tan ABS (for staining) Glazing Material - Foam tape on both channels (black two sided tape frame to glass & white one-sided tape frame to door) Screwless Frame - No screws, no screw plugs, no screw strips Sizes - 0764, 0806, 0808, 0836, 2203, 2208, 2210, 2217, 2236, 2215 (1-Lite, 3-Lite, & 6-Lite) Only.

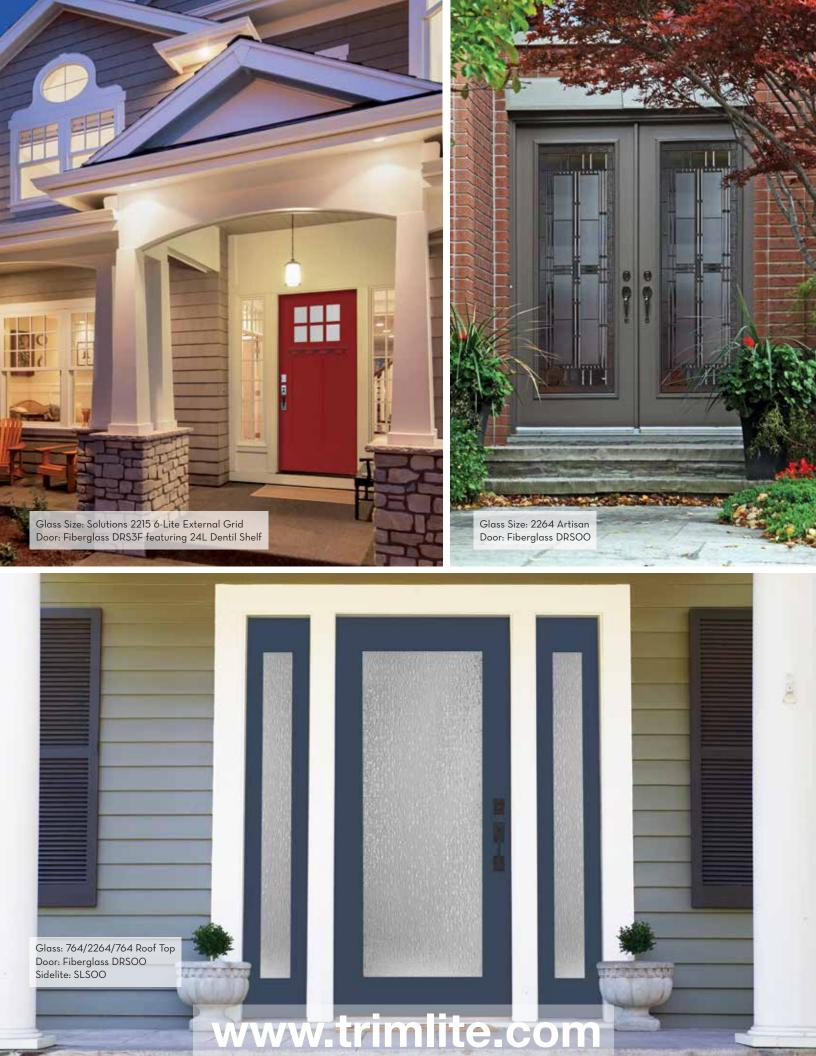
# **Frame Profles**


Please refer to the following guide to confirm what sizes are available in our different product choices. Contact your dealer for product availability in your area.

	NAME		SIZES																													
		PAGE	0718	0836	2236	0848	2248	0764	2064	2264	2203	0806	0808	2215 (3-lite)	2215 (6-lite)	0880 (8ft)	2280 (8ft)	2208	2210	2217	2215	2515	0842RD	1842OV	2210SB	2210C	Transom	Brass	Patina	Zinc	Forged Iron	Privacy
	Adelaide	24			-	-	•	-		-											•	•				•	•		-			8
	Artisan	26		-																	-								-			7
	Auburn	37		-	-																-					-			-			7
	Cantebury	22		-	-																			-					-			8
	Eastmont	12		-	-																-								-			8
	Everton	38		-	-																		-	-			-		-	-		7
	Granville	15		-	-																-								-			7
	Harlow	30		-	-																-	-							-			8
DECO SERIES	Hollister	20		-	-																-								-			7
SER	Lexington	34		-	-													-			-	-					-		-			5
0	Manhattan	14		-	-																-					-	-		-			8
DE(	Modena	18		-	-																-						-		-	-		7
	Niagara	32		-	-																			•	-			-	-	-		7
	Perimeter	38		-	-																•											8
	Pinehurst	40																									-				-	9
	Riverton	42		-	-																•											8
	Royston	36		-																	-								-			8
	Star	43		-	-																			-				-		-		4
	Sullivan	16		=	=																						-					8
	Verona	41																									•				-	9
	Waterton	17		-	-													•									•		-			5
ES	Chords	45,48		-	-									-	-			•			•											8
SERII	Mistlite	45,48		-	-									-	-			•			•						•					8
IRO	Narrow Reed	45,48		-	-		=							=	=			=		-	=						•					8
/RE	Roof Top	45,48		-	-																-											8
NOL	Sandblast	45,48		-	-									-	-			-			-											9
SOLUTION / RETRO SERIES	Sable	45,48																														8
	Screen Dot	45,48																									-					7

Transoms: Available as special order for Decorative, Retro and Solutions Series. Exceptions Noted. Please contact your dealer for more information.

Note: Due to ongoing product development we reserve the right to make changes in design, materials and specifications without notice.





# Canada

info@trimlite.com

# **USA**



03-22